

Overview

PicoC is a 7DOF sensor node with 3-axis accelerometer, 3-axis gyro, 3-axis magnetometer and barometric pressure sensor. PicoC main processor is an ATxmega32E5 running at 32MHz with high speed A/D, D/A plus digital IO and a PIC16F1454 processor providing a USB 2.0 connection. PicoC is an extremely cost effective wireless vibration sensor platform.

Features:

- Fast 32MHz 8bit ATxmega32E5 processor
- USB 2.0 (PIC16F1454 processor)
- 12-16bit A/D 300Ksps, 12bit 1Msps DAC
- Two USARTS, one SPI
- Lithium battery port and onboard charger
- On chip DFU boot loader for software field upgrades
- SPI interface connector for RF24L01 Wireless module
- Digital and Analog IO brought to connectors
- Expansion connectors on 0.1" centers for proto board
 Real time data acquisition application communicating
- FicoC sensor data wirelessly using RF24L01 module
 FXOS8700 6DOF motion sensor
- BMP180 barometric pressure sensor
- Source code and project file for AVR Studio 6.2

The PicoC is a 7DOF sensor node for wireless motion sensing applications. PicoC comes with a real time data acquisition application that acquires all motion sensor data and wireless sends it to the desktop. The application was developed using AVR Studio 6.2 and source code and project files are available for download. An onboard bootloader can be used to load new applications via the USB connection.

RF24L01 Wireless Connector


PicoC has a connector that allows direct connection of a low cost RF2401 wireless communication module. Using a small adapter a Serial WiFi module can also be attached to the PicoA.

FXOS8700 6DOF Inertial Sensor

A 6 Degree of Freedom (6DOF) Inertial sensor provides motion sensing. The sensor measures acceleration and magnetic heading on three axis.

BMP180 Barometer Sensor

A barometric pressure sensor can be used to measure height with a resolution of 75 cm.





RF24L01

ESP8266 WiFi

Document V1.00 www.soc-robotics.com

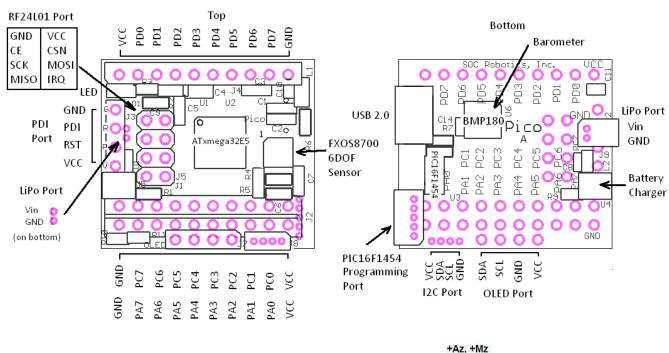
1

PicoC 7DOF



PicoC Connector Pin Assignments

PicoC has several interface options and two processors – ATxmega32E5 and PIC16F1454. The ATxmega32E5 provides analog input, analog output, digital IO, SPI, USARTs and I2C interfaces. The PIC16F1454 provides the USB interface and can reset the other processor. A dedicated connector allows direct connection of the popular RF24L01 wireless communication module. PicoC also supports the ESP8266 Serial WiFi module (with an adapter). A 6 DOF Inertial sensor (FXOS8700) and barometer (BMP180) turn the PicoC into a 7DOF vibration/orientation sensor. Processor signal pins are brought out to expansion ports to allow prototype development and the attachment of other sensors. A dedicated connector port allows direct connection of a popular low cost OLED 128x64 pixel display. A Nano can program a PicoC using the PDI programming port – programming software is included or via the USB port by activating the ATxmega's on chip bootloader. A lithium battery charging circuit monitors the state of an attached battery and automatically charges the battery when needed if the PicoC is plugged into a USB port. The PicoC comes pre-programmed with a data acquisition application.



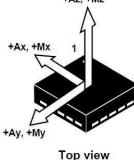
PicoC Connector Pin Assignment



RF24L01 mounted on PicoC.



OLED 128x64 pixel display mounted on PicoC



Orientation of the accelerometer and magnetometer on the PicoC. Pin 1 of the package above corresponds to the small notch in the picture above.